<u>ACOMD</u>

8,000-12,000 lb Capacity Diesel Pneumatic Tire



Robust, Reliable and Versatile

The C-D Series 8,000 to 12,000 pound diesel pneumatic forklifts deliver power and versatility to conquer tough tasks and rough environments. Backed by Crown's proven service and support network, the rugged C-D Series is designed to perform over the long haul, across many challenging applications.

Supporting Safety in Outstanding Comfort

Crown's C-D Series 8,000 to 12,000 pound diesel lift trucks are designed to provide the comfort operators request with safety features they should expect. This spacious compartment features a wide floorboard complemented by a telescopic steer column and a standard 5-inch full-color LCD display. The integrated storage tray includes a 12V power supply for charging accessories and allows operators to keep tools and documents close by.



packages





iustable Steer Column

The tilting steer column is also telescopic, allowing for individual operator comfort and convenience.

Intuitive Instrument Panel

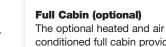
A standard 5-inch full-color LCD display provides a clear view of information and indicators important to the operator. A larger 7-inch screen is also available as an option.

Electronic Parking Brake

A switch-activated parking brake eliminates the need for routine brake adjustments and cable replacements.

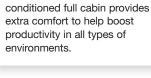
Automatic Shift Control

Choose from automatic shifting between the two available gears or manual gear selection from the steer column.



Premium Adjustable Seat (optional)

A full-suspension Grammer comfort seat accommodates individual operator preferences.



Spacious Compartment

Placement of the tilt cylinders under the wide floorboard allows for plenty of knee clearance.

Intry and Exit

The combination of a contoured seat deck and high-visibility open step assists traction for operator entry and exit.




Crown's Proven Service and Support

Crown support begins long before the lift truck leaves the factory. Our integrated approach to service provides an outstanding user experience to our customers—before, during and after the sale.

Quick and Easy Access

A durable, removable counterweight cover provides ready access to the radiator and other critical components.



Service with Ease

- The wide-open hood angle allows for comfortable inspections and routine maintenance.
- Tool-less side panels and floorboard panels can be easily removed for diagnostics and service checks.





Robust Steer Axle

Large steering spindles with king pin and taper roller bearings are designed to absorb impact and keep moving parts free of contamination. A thick cast iron axle beam offers strength and durability.



You can count on Crown to build lift trucks designed for safe operation, but that's only part of the safety equation. Crown encourages safe operating practices through ongoing operator training, safety-focused supervision, maintenance and a safe working environment. Go to crown.com and view our safety section to learn more.

Crown Equipment Corporation

New Bremen, Ohio 45869 USA Tel 419-629-2311 Fax 419-629-3796

crown.com

Because Crown is continually improving its products, specifications are subject to change without notice.

Notice: Not all products and product features are available in all countries in which this literature is published.

Crown, the Crown logo, the color beige and the Momentum symbol are trademarks of Crown Equipment Corporation in the United States and other countries.

Copyright 2022 Crown Equipment Corporation SF20400 04-22 Printed in U.S.A



Printed on elemental chlorine free and sustainably forested paper.